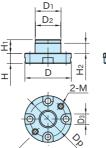
## AMWF-BU PNEUMATIC FLEX LOCATOR BUSHINGS

## R⇔₩S









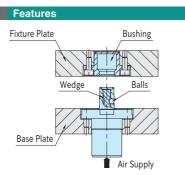
IMAO

Part Number	D1 (g6)	H2	D2	H1	D	н	d (E7)	dı	Lf	Dз	М	Dp	Weight (g)
AMWF18-BU	20	7.5	19.6	10.5	36	8	12.1	4.5	3.5	8	M4×0.7	28	57
AMWF26-BU	25	7	24.6	11	44	9.5	16.1	5.5	4	9.5	M5×0.8	34	97


## Reference

· How To Install PNEUMATIC FLEX LOCATORS

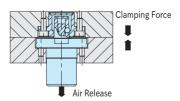
How To Use PNEUMATIC FLEX LOCATORS



Supply air for unclamping. The wedge goes up and releases the balls.



Quick clamping and unclamping reduce set-up time in production equipment.



Release air for clamping. The wedge goes down and pushes the balls to pull down the bushing.

Can keep clamped without air supply.



Locating Repeatability :  $\pm 10\,\mu$  m The bushing is centered and clamped when the 3 balls are pushed out to gain high locating repeatability.